


B-430 Series, Rated up to 275 Amps, 115/200 VAC, 400 Hz

Product Facts

- 3PST, Double break, magnetic latching
- **■** Gasket sealed
- Auxiliary contacts available
- Meets many requirements of MIL-PRF-6106



Performance Data

Electrical Characteristics

Contact Arrangement — 3PST, Double Break, Magnetic Latching Rated Operating Voltage — 115/200 VAC, 400 Hz, 3 phase Resistive Rating — 275 Amps

Interrupt Rating — 2,000 Amps

General Characteristics

Temperature Range –

-55°C to +85°C

Operating Cycles (Life) at Rated Resistive Load, Min. – 50,000 cycles

Operating Cycles (Life) Mechanical, Min. — 100,000 cycles

Dielectric Strength —

All Circuits to Ground — 1,500 Vrms Circuit to Circuit — 1,500 Vrms
Coil to Ground and Aux. Contacts — 1,000 Vrms

Insulation Resistance, Initial — 100 megohm min.

Altitude — 45,000 ft. Weight, Max. — 4.0 lbs

Coil Characteristics

Duty Cycle -

B-430-1 — Continuous, self-deenergizing (Type A, See diagram below) B-430Z — Continuous,

self-deenergizing with suppression (Type B, See diagram below)

Operating Voltage Close, @ 85°C -

Min. — 15 Vdc

Max. — B-430-1 — 28 Vdc B-430Z — 29 Vdc

Operating Voltage Trip, @ 85°C —

Min. — 15 Vdc

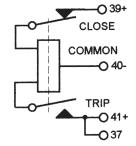
Max. — B-430-1 — 28 Vdc

B-430Z — 29 Vdc

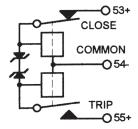
Coil Current Closing, Max. — 6 Amps

Coil Current Trip, Max. — 6 Amps

Coil Type



A — Continuous, Self-Deenergizing

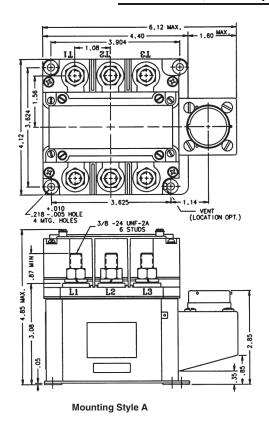


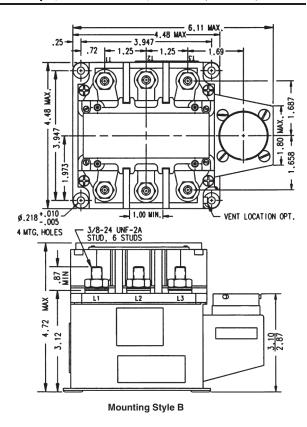
B — Continuous, Self-Deenergizing with Suppression

For factory-direct application assistance, phone 419-521-9500 or fax 419-526-2749.

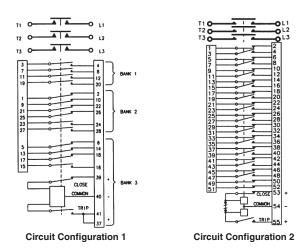


B-430 Series, Rated up to 275 Amps, 115/200 VAC, 400 Hz (Continued)





Circuit Configurations (Consult factory for other available circuit configurations)



HARTMAN Part Number	Construction Type	Mounting Style	Coil Type	Circuit Config.	TE Part Number
B-430-1	Gasket/Vented	Α	Α	1	1616023-1
B-430Z	Gasket/Vented	В	В	2	1616023-2

For factory-direct application assistance, phone 419-521-9500 or fax 419-526-2749.

Catalog 5-1773450-5